

ACCUTRAK™ ROTARY POSITION MONITORS

EXPLOSIONPROOF - NEC

Fully integrated and encapsulated rotary valve position monitors that are certified for use in explosive atmospheres



FEATURES

- Touch set cams are hand adjustable, spring loaded and self-locking providing quick calibration of position switches and sensors.
- Terminal strips are pre-wired and numbered with generous working space for ease of use.
- Strong durable Beacon™ offers 360° visual indication in a choice of styles and colors.
- Additional conduit for easy field wiring and mounting accessories as standard.
- Standardized mounting pattern for easy adaptation to common bracketry.
- NAMUR shaft output compliant to VDI/VDE 3845 available.
- Analog position transmitter option.
- Eliminator option for easy integration of external solenoid valve.
- Aluminum enclosures with ultra-low copper content (0.2% maximum) ensure robust performance in corrosive environments.
- Rugged stainless steel enclosures.

TECHNICAL DATA

Agency approvals

Area classification (NEC 500) Models 2007/5050/9479

Model 9479 Model 5050 Model 360/366

Enclosure standards (ANSI/NEMA 250)

All enclosures

Switches Model 200

Model 2007 Model 5050 Model 9479 Models 360/366 **Enclosures**

Models 2007/5050/9479/360 Models 2007/9479/366 Class I, Division 1, Groups C & D/ T6 Ta = 60° C Class II, Division 1, Groups E, F & G/ T6 Ta = 60° C Class I, Division 2, Groups A,B,C & D/T4 Ta = 60° C Class II, Division 2, Groups E, F & G/T6 Ta = 50° C Class I, Division 1, Groups A,B, C & D^[1] Class II, Division 1, Groups E, F & G^[2]

Type 4, 4X

V3 (SPDT) & DPDT mechanical / G0°
Pepperl + Fuchs model NJ2-V3-N
Magnum / MagPAC

V3 (SPDT) & DPDT mechanical / Magnum

Aluminum Stainless steel

GENERAL APPLICATION

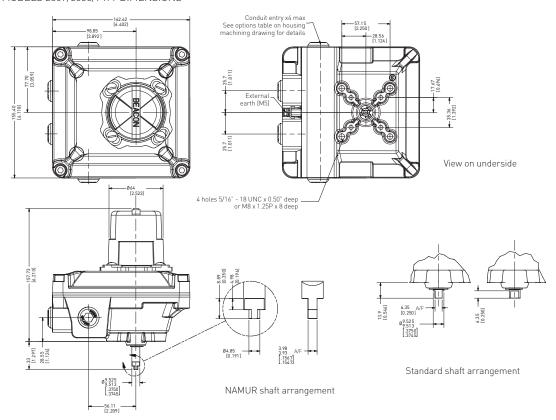
AccuTrak position monitors are ideal for manual and automated rotary valves. They provide consistent and accurate valve monitoring in a compact unit which can be mounted directly or via a valve actuator.

NOTES

 $^{\text{\tiny{[1]}}}$ Groups C & D only with eliminator conduit option

 $^{\scriptscriptstyle{[2]}}$ Groups F & G only with eliminator conduit option

MODELS 2007/5050/9479 DIMENSIONS



Dimensions in inches, where available metric dimension (mm) in parentheses

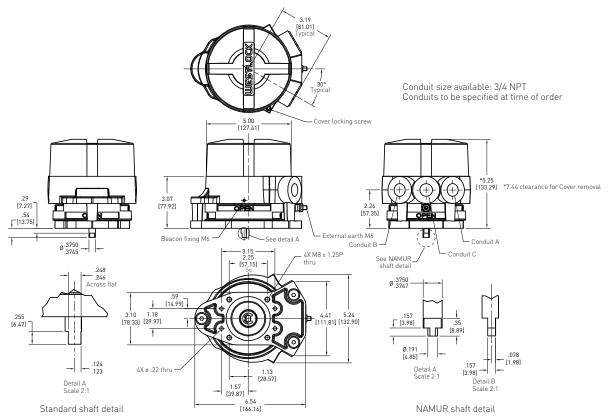
TECHNICAL SPECIFICATIONS

Materials of construction	
Enclosure	Aluminum with powder coat finish
Shaft and hardware	Stainless steel
Bushing	Oil impregnated bronze
Beacon visual indicator	Co-polyester
Drive shaft	
Westlock standard	Double-D with 1/4" A/F
NAMUR standard	NAMUR standard VDI/VDE 3845
Available switches	
Model 2007	V3 mechanical switches, SPDT
	DPDT (Form CC) mechanical switches
	GO® switches
Model 5050	Pepperl + Fuchs model NJ2-V3-N
Model 9479	Magnum (hermetically sealed proximity type)
	MagPAC bifurcated switch pack
Options	
Models 2007/9479	Stainless steel enclosure
Models 2007/9479	4-20 mA position transmitter

- 1. See selection guide for standard conduit entries
- 2. See switches & sensors data sheet for further information
- 3. A specialist eliminator fitting is available for the mounting of an aftermarket solenoid valve
- 4. Please consult your sales office for any other requirements



MODELS 360/366 DIMENSIONS



Dimensions in inches, where available metric dimension (mm) in parentheses $% \left(1\right) =\left(1\right) \left(1\right)$

TECHNICAL SPECIFICATIONS

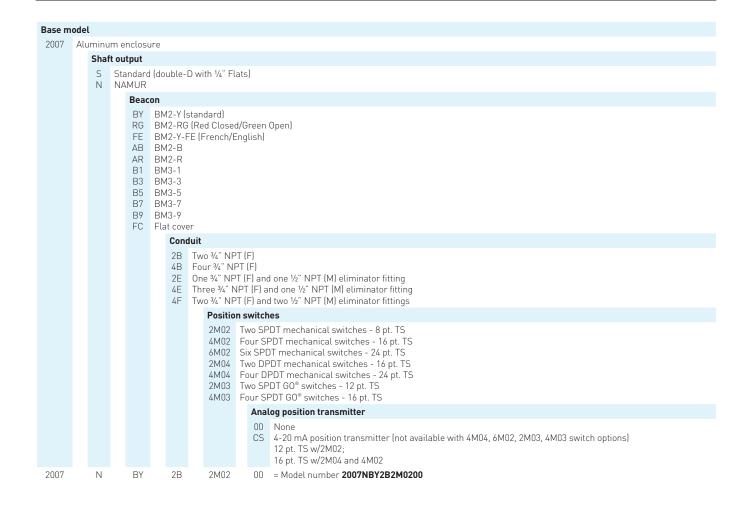
Materials of construction	
Enclosure	
Model 360	Aluminum with powder coat finish
Model 366	Stainless steel with electropolished finish
Shaft and hardware	Stainless steel
Bushing	Oil impregnated bronze
Beacon visual indicator	Co-polyester
Drive shaft	
Westlock standard	Double-D with 1/4" A/F
NAMUR standard	NAMUR standard VDI/VDE 3845
Available switches	
	V3 mechanical switches, SPDT
	DPDT (Form CC) mechanical switches
	Magnum, SPDT hermetically sealed switches, with tungsten contacts
	Magnum, SPDT hermetically sealed switches, with rhodium contacts
Options	
Models 360/366	4-20 mA position transmitter

- 1. See selection guide for standard conduit entries
- 2. See switches & sensors data sheet for further information
- 3. A specialist eliminator fitting is available for the mounting of an aftermarket solenoid valve
- 4. Please consult your sales office for any other requirements



ACCUTRAK™ EXPLOSIONPROOF ROTARY POSITION MONITORS

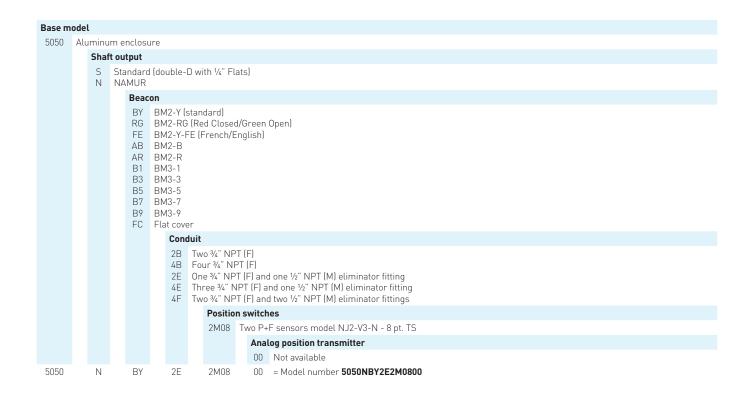
MODEL 2007 SELECTION GUIDE



- 1. Please contact your sales office for guidance on selecting the best possible combination for your control and monitoring requirements.
- 2. See Hazardous area classification technical bulletin for further information on global standards.
- 3. For stainless steel enclosure, please add 00124 to the end of your part number built with the selection guide above.

ACCUTRAKTM EXPLOSIONPROOF ROTARY POSITION MONITORS

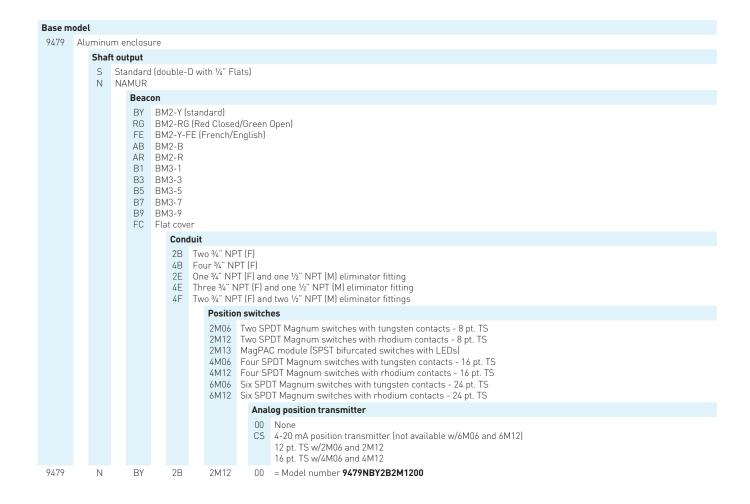
MODEL 5050 SELECTION GUIDE



- 1. Please contact your sales office for guidance on selecting the best possible combination for your control and monitoring requirements.
- 2. See Hazardous area classification technical bulletin for further information on global standards.

ACCUTRAK™ EXPLOSIONPROOF ROTARY POSITION MONITORS


MODEL 9479 SELECTION GUIDE



- 1. Please contact your sales office for guidance on selecting the best possible combination for your control and monitoring requirements.
- 2. See Hazardous area classification technical bulletin for further information on global standards.
- 3. For stainless steel enclosure, please add 00124 to the end of your part number built with the selection guide above.

ACCUTRAKTM EXPLOSIONPROOF ROTARY POSITION MONITORS

MODEL 360/366 SELECTION GUIDE



- 1. Please contact your sales office for guidance on selecting the best possible combination for your control and monitoring requirements.
- 2. See Hazardous area classification technical bulletin for further information on global standards.



 $\textbf{Westlock.} \ \text{We reserve the right to change designs and specifications without notice.}$